

Bookmark a Page

You may want to bookmark a page, for easy reference & retrieval. Bookmarks can be private or public.

To Bookmark a page:

Find the folder and then the document you want to bookmark from the patient's record

Clinical History (12)

18-03-2021 MultiSpec Continuation Sheet

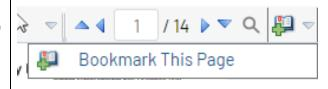
* 18-03-2021 13:54:01 Outpatient History Sheet (ely-harrism) (Edited) "17-03-2021 14:41:16 Outpatient History Sheet (ely-harrism)

"25-09-2018 A&E CAS Card Extra Clinic Accident & Emergency WA

Click on the page you want to bookmark



Select the bookmark icon (right hand side of the document viewer toolbar) and click on **Bookmark** This Page. Or right click on the page and select bookmark this page



Click in the **Name** text box and enter a name for your bookmark.

Select either Private or **Public**

Add a Bookmark

Add this page to your bookmark view.

Name: MEH_22032021

OPrivate Public

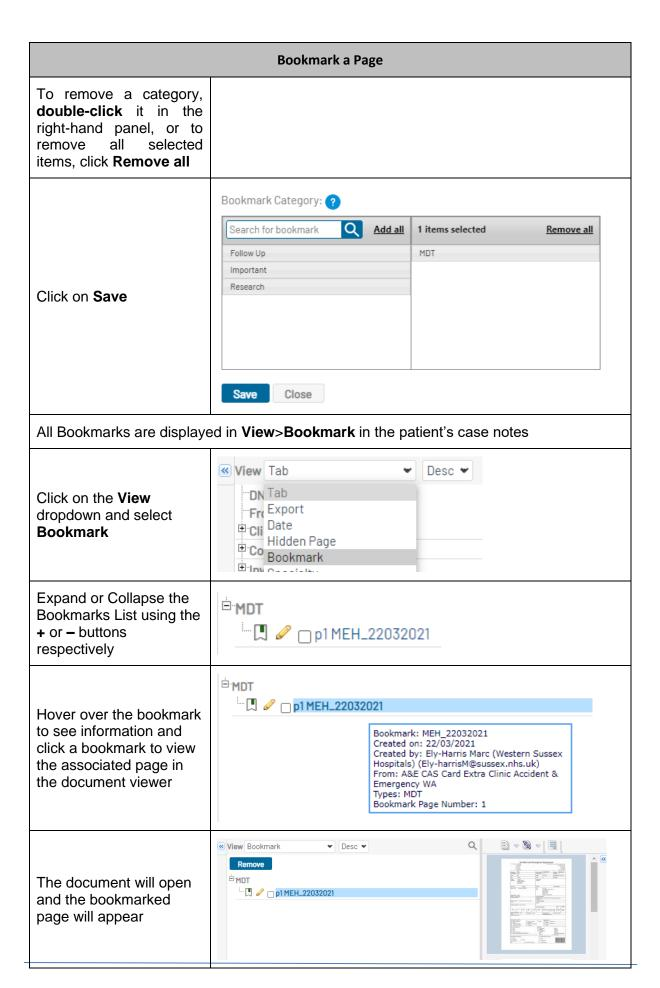
You can apply one or Type

more optional **Bookmark** Categories. search term into the text box to filter the list

To apply a category, double-click it in the available list on the lefthand panel; it appears in the right-hand panel

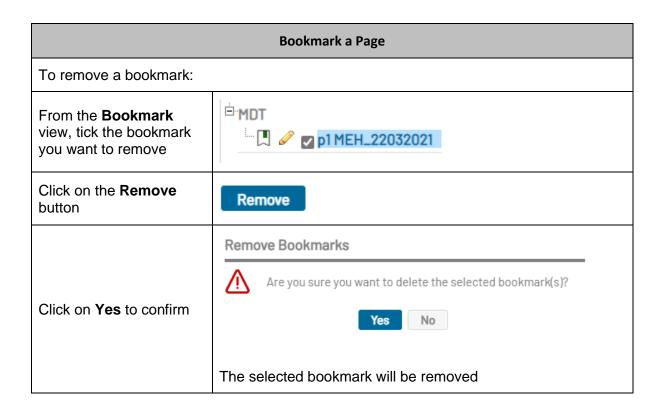
To apply all available categories, click Add all





Last updated: 12/07/2023 Page 2





Last updated: 12/07/2023 Page 3