

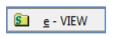
SYMPHONY - VIEWING SCANNED DOCUMENTS - MIDAS

Documentation such as Management Plans, Ambulance handover sheets, Drug Charts etc. can be scanned into Symphony using MIDAs (*Medical Indexing and Document Access system*).

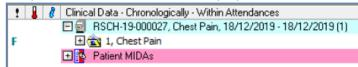
There are two locations documents can be scanned into:

- Patient level e.g. Management Plans documents that don't relate purely to one attendance
- Attendance level e.g Ambulance sheets documents specific to that one attendance

With your patient already selected and in the banner, click the **e-View** button, top-right



The patient's attendance details display



Jump to the appropriate section below:

Patient MIDAs	Patient level scanned documents
MIDAs	Attendance level scanned documents


SYMPHONY – Patient MIDAs

For Patient level scans:

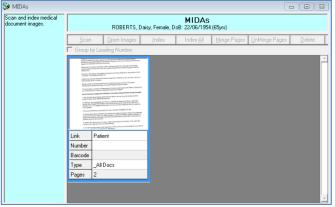
Double-click the **Patient MIDAs** icon in the **Patient Banner**



You can also click the Patient MIDAs row under the last displayed episode then double-click the Scanned document thumbnail at the bottom of the e-View to skip the next step

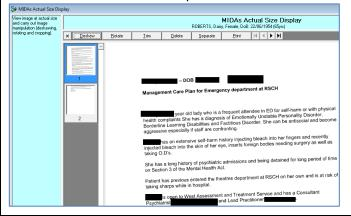


If you have used the **Patient MIDAs** icon in the Banner, the following window opens



Double-click the **Scanned** document thumbnail

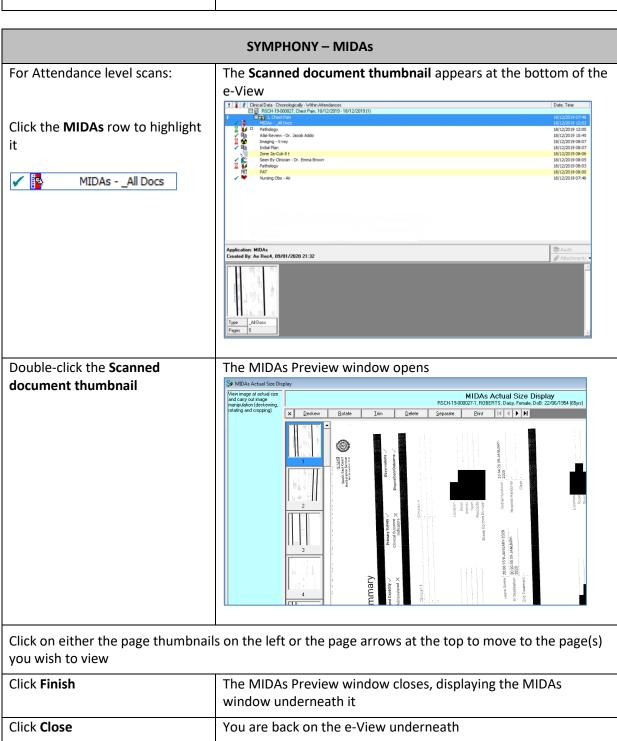
The MIDAs Preview window opens





Page 2

	SYMPHONY – Patient MIDAs		
Click on either the page thumbnails on the left or the page arrows at the top to move to the page(s) you wish to view			
Click Finish	The MIDAs Preview window closes, displaying the MIDAs window underneath it		
Click Close	You are back on the e-View underneath		



Last Updated: 01/10/2021